





The personalization of a monument is not only how it is sandblasted or etched, it is also in the fundamental form and color of the stone itself. When you choose one of our exquisite Legacy Memorials, you will get a completely unique monument for yourself or your loved one. Finish it with laser artwork for an ultra-personalized stone that all will adore.



The Beauty of Granite A COLOR FOR EVERYONE!


WHY GRANITE?

Granite is one of the most durable types of rock found within the earth. It's distinctive beauty and timeless quality make it the perfect material for memorializing a loved one. Each piece of granite has it's own unique qualities, texture, color and tonal differences that symbolize the uniqueness of each and every individual.

Choosing a granite color is the first step in creating a personalized memorial. We're dedicated to offering you quality granite from the most dependable quarries around the world. We are proud to bring you a wide selection of colors to choose from as you plan for yourself or your loved one.







*Photos are a representation of color. Actual colors may differ slightly.

SIX WAYS TO PERSONALIZE



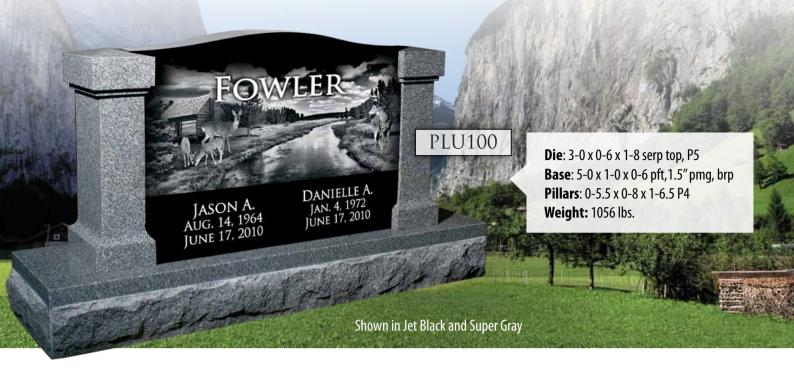
- Add color with a colored laser etching or personalized Diamond Hand Etching!
- 2. Customize your choice of pillar with timeless sandblast.
- Laser engrave directly onto black granite or insert a laser etched tile into any monument color.
- Combine any color base with any die to create your own look!
- Choose from four unique pillar styles shown below.
- 6. Add customized Sandblast or Laser etch lettering.




The First Fully Customizable Memorial! Start by choosing your desired monument color along with the pillar design of your choice. Let your creativity soar with sandblast on pillars, laser etching or Diamond Hand Etching on black granite.



	Sizes	Weight
	Jet Black Die: 2-6 x 0-6 x 1-8 serp top, P5 2 Super Gray Pillars: 0-5.5 x 0-5.5 x 1-5.5 (approx.) Super Gray Base: 4-6 x 1-0 x 0-6 pft, 1.5" pmg, brp	972 lbs.
	Jet Black Die: 3-0 x 0-6 x 1-8 serp top, P5 2 Super Gray Pillars: 0-5.5 x 0-5.5 x 1-5.5 (approx.) Super Gray Base: 5-0 x 1-0 x 0-6 pft, 1.5" pmg, brp	1038 lbs.
となっていることでは、 とうこ	Jet Black Die: 3-0 x 0-6 x 2-0 serp top, P5 2 Super Gray Pillars: 0-5.5 x 0-5.5 x 1-5.5 (approx.) Super Gray Base: 5-0 x 1-0 x 0-6 pft, 1.5" pmg, brp	1132 lbs.
	Jet Black Die: 3-0 x 0-8 x 2-0 serp top, P5 2 Super Gray Pillars: 0-7 x 0-7 x 1-9 Super Gray Base: 5-0 x 1-2 x 0-8 pft, 2" pmg, brp	1599 lbs.
	Jet Black Die: 3-6 x 0-8 x 2-2 serp top, P5 2 Super Gray Pillars: 0-7 x 0-7 x 1-11 Super Gray Base: 5-6 x 1-2 x 0-8 pft, 2"pmg, brp	1868 lbs.





Shown in Jet Black and Super Gray

Weight: 1215 lbs.

Sm. Die: 1-0 x 0-6 x 2-2, P5 **Lg. Die**: 3-0 x 0-6 x 2-0, P5

Base: 5-0 x 1-0 x 0-6 pft, 1.5" pmg, brp




PLU05

Die: 3-0 x 0-6 x 1-10, half serp

Column: 0-10 x 0-8 x 2-0

Base: 5-0 x 1-0 x 0-6 pft, 1.5" pmg, brp

Shown in Jet Black and Super Gray **Weight:** 1168 lbs.




PLU11

2 Wings: 1-10 x 0-6 x 1-10 1/2 serp, P5 Center Plinth: 1-8 x 0-8 x 0-6 P5 Base: 6-0 x 1-0 x 0-6 pft, 1.5" pmg, brp Turned Vase: 0-6 x 1-0, all polished



Consider a statue!
A center plinth is
the perfect place to
showcase a beautiful
statue companion
piece! See page 60 for
more details.

YOUR MEMORIES, LOVE & LEGACY...




Shown in Super Gray

PILLAR01

Cap: 3-4 x 1-0 x 0-6 apex, P5 **Sub Cap:** 3-2 x 0-10 x 0-6

2 Columns: 0-9 x 0-9 x 3-4, round

Sub Base: 3-4 x 1-0 x 0-6 **Base:** 4-0 x 1-4 x 0-8 pft, 2"pmq, brp

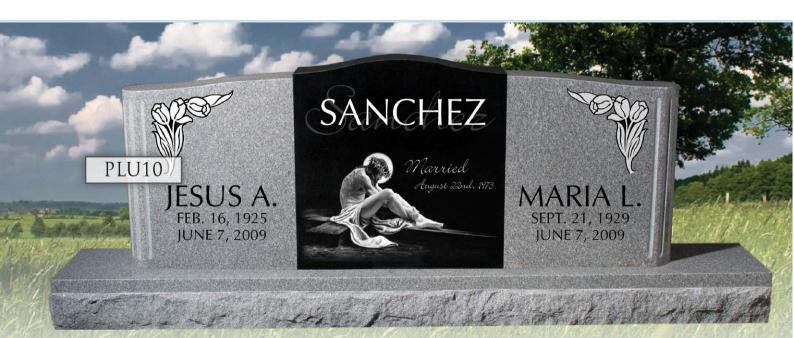


Shown in Jet Black

PILLAR02

Cap: 3-6 x 1-0 x 1-0 2 Columns: 0-9 x 0-9 x 3-6

Sub Base: 3-4 x 1-0 x 0-6 **Base:** 4-6 x 1-2 x 0-8 pft, 2" pmq, brp



Shown in Jet Black and Super Gray

Die: 2-0 x 0-6 x 2-0 serp top, P5 Base: 7-0 x 1-0 x 0-6 pft. 1.5" pmg, brp

2 Wings: 1-10 x 0-6 x 1-0 1/2 serp, P5 **Weight**: 1656 lbs.



Small


Cap: 3-11 x 0-6 x 0-6 all pol. roof top, serp top or apex top **2 Supports:** 0-5 x 0-5 x 1-8 all pol. **Sub Base:** 3-11 x 0-6 x 0-3 all pol. **Base:** 4-6 x 1-0 x 0-6 pft, 1.5" pmg, brp **Center Panel:** 3-2 x 0-2.75 x 1-8

Weight: 1013 lbs

Large

Cap: 4-4 x 0-8 x 0-8 all pol.
roof top, serp top or apex top

2 Supports: 0-6 x 0-6 x 1-8 all pol.
Sub Base: 4-2 x 0-8 x 0-4 all pol.
Base: 5-0 x 1-2 x 0-8 pft, 2" pmg, brp
Center Panel: 3-6 x 0-3 x 1-8
Weight: 1651 lbs.



Small Side Kick

Die: 2-6 x 0-6 x 1-8 serp top, P5 **Church Top Die:** 1-0 x 0-6 x 2-4 P5 **Base:** 4-6 x 1-0 x 0-6 pft, 1.5" pmg, brp

Weight: 1028 lbs.

Large Side Kick

Die: 3-0 x 0-6 x 1-8 serp top, P5 **Church Top Die:** 1-0 x 0-6 x 2-4 P5 **Base:** 5-0 x 1-0 x 0-6 pft, 1.5" pmq, brp

Weight: 1152 lbs.

Plura, from the Latin
meaning "more" ... perfectly
describes these memorials.
Because you can mix and
match colors and designs,
you get unlimited possibilities! Take advantage of more
style, more versatility and
more elegance!

Granite Statues

The ultimate accessory!
Another great feature within this monument series is that many models such as our PILLAR01 and PIL-LAR02 are built as perfect vessels for our fine line of granite statues. We can create just about any statue given enough details and photos!





PLU06

Die: 2-0 x 0-8 x 4-0 P5

Base: 6-0 x 1-2 x 0-8 pft, 2" mgn, brp

2 Wings: 1-10 x 0-6 x 1-10 P4

Weight: 2617 lbs.

PLU07

Die: 2-0 x 0-8 x 4-0 P5

Base: 6-0 x 1-2 x 0-8 pft, 2" pmg, brp

2 Wings: 1-10 x 0-6 x 1-10 P2

Weight: 2617 lbs.

PLU08

Die: 2-0 x 0-8 x 3-0 P5

Base: 6-6 x 1-2 x 0-8 pft, 2" pmg, brp

2 Wings: 1-10 x 0-6 x 1-10

Weight: 2077 lbs.



Shown in Night Black and Super Gray

PLU04

Shown in Jet Black and Super Gray

Die: 2-6 x 0-6 x 3-6 **Pedestal**: 2-0 x 0-10 x 0-10

LOCKHEART ELAINE ELISE Octobel 7. 1935 ~ May 4, 2012

Base: 5-0 x 1-0 x 0-6 pft, 1.5" pmg, brp

Weight: 1616 lbs. (Angel statue not included.)

PLU01

Die: 0-6 x 0-6 x 1-10 **Die**: 1-0 x 0-8 x 2-0

Die: 2-4 x 0-6 x 1-10 Base: 5-0 x 1-0 x 0-6 pft, 1.5" pmg, brp

Weight: 1281 lbs.



Shown in Jet Black and Super Gray

PLU134 Die: 3-0 x 0-4 x 2-0 (PLU134 is P2, PLU132/PLU133 are P5) PLU132

R. Column: 0-5.5 x 0-5.5 x 2-0, rounded **L. Column:** 0-5.5 x 0-5.5 x 1-8, rounded

PLU133 Base: 4-6 x 1-0 x 0-6 1.5"pmg, brp

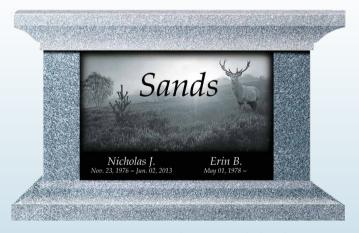


Shown in Jet Black and Super Gray

PL145

Die: 3-0 x 0-4 x 1-8, P5 **Pillars:** 0-5 x 0-5 x 1-8 P5

Cap: 4-6 x 0-10 x 0-6 P5 **Base:** 5-0 x 1-0 x 0-6 1.5" pmg, brp



Shown in Jet Black and Super Gray


PLU146

Die: 3-0 x 0-4 x 1-8, P5 **Pillars**: 0-5 x 0-5 x 1-8 P5 **Cap**: 4-6 x 1-0 x 0-6 P5 **Base**: 4-6 x 1-0 x 0-6 P5

EXCLUSIVE All Polished DESIGN!

6 polished sides makes this die our most versatile yet!





MAKE IT VERTICAL!

Endless Possibilities!

You have more options when you choose six sides of all polished beauty! Create one complete look or utilize each side to tell a story!

Add pillars or your favorite companion piece to make a lasting impression



Transform any monument into a Cremation Memorial with a revolutionary cremation base option!








OV08 IN JET BLACK



SP05 IN SD PINK



MT03 IN SUPER GRAY



RT01 IN INDIA MAHOGANY



OV03 IN SUPER GRAY




Models shown on pgs. 21-23	WEIGHT
DIE: 2-6 x 0-6 x 1-10 special cut BASE: 3-6 x 1-0 x 0-6 pft, 1.5" pmg, brp	755 lbs.
DIE: 3-0 x 0-6 x 2-0 special cut BASE: 4-0 x 1-0 x 0-6 pft, 1.5" pmg, brp	935 lbs.
DIE: 3-0 x 0-8 x 2-0 special cut BASE: 4-0 x 1-2 x 0-8 pft, 2" pmg, brp	13 2 9 lbs.
DIE: 3-6 x 0-6 x 2-2 special cut BASE: 4-6 x 1-0 x 0-6 pft, 1.5" pmg, brp	1130 lbs.
DIE: 3-6 x 0-8 x 2-2 special cut BASE: 4-6 x 1-2 x 0-8 pft, 2" pmg, brp	1599 lbs.
DIE: 4-0 x 0-8 x 2-4 special cut BASE: 5-0 x 1-2 x 0-8 pft, 2" pmg, brp	1890 lbs.





CC05 IN JET BLACK

Raise the Standard with Raised Hand Carvings!



A popular addition to any memorial, Raised Hand Carvings add yet another dimension of elegance. A talented stone-carving artisan can carve just about anything. Simply supply us with images and we can create any personalized look.



	left & below
The same and	DIE: 2-10 x 0-6 x 2-3 special cut BASE: 3-6 x 1-0 x 0-6 pft, 1.5" pmg, brp
HAROLD LEE CHRISTIAN SEPT. 6. 1940 NOV. 30. 2012	DIE: 3-4 x 0-6 x 2-8 special cut BASE: 4-0 x 1-0 x 0-6 pft, 1.5″ pmg, brp
NOV. 30. 2012	DIE: 3-4 x 0-8 x 2-8 special cut BASE: 4-0 x 1-2 x 0-8 pft, 2″ pmg, brp
	Unique designs y
	C 1 1

DM02 IN BAHAMA BLUE

ecial cut 1147 lbs. oft, 1.5" pmg, brp ecial cut 1617 lbs. ft, 2" pmg, brp

WEIGHT

984 lbs.

Models shown at


ue designs you won't find anywhere else!

With over 40 completely unique designs, our Legacy Memorials are the premier choice for elegance and class!

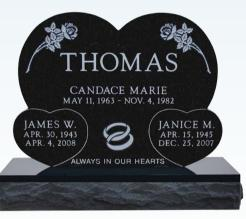




DM01 IN JET BLACK



SH06 IN JET BLACK



TH01 IN JET BLACK



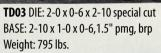
CROSS MONUMENTS: AVAILABLE IN 2 SIZES

SMALL

Die: 1-8 x 0-6 x 3-0 P5 Base: 2-6 x 1-2 x 0-6 pft, 4.5" bev. ft. pol. Weight: 789 lbs. **LARGE**

Die: 1-10 x 0-6 x 3-6 P5 Base: 3-0 x 1-2 x 0-6 pft, 4.5" bev. ft. pol. Weight: 930 lbs.





TD03 DIE: 3-0 x 0-8 x 3-6 special cut BASE: 4-0 x 1-2 x 0-8, 2" pmg, brp Weight: 983 lbs.



TD01 DIE: 2-4 x 0-6 x 2-8 special cut


BASE: 3-4 x 1-0 x 0-6, 1.5" pmg, brp

TD01 DIE: 3-0 x 0-8 x 3-6 special cut

BASE: 4-0 x 1-2 x 0-8, 2" pmg, brp


Weight: 892 lbs.

Weight: 1446 lbs.



SH01 DIE: 2-0 x 0-6 x 2-4 special cut BASE: 2-10 x 1-0 x 0-6 1.5" pmg, brp Weight: 747 lbs.

SH01 DIE: 2-6 x 0-6 x 3-0 special cut BASE: 3-6 x 1-0 x 0-6 1.5" pmg, brp Weight: 1002 lbs.



SH04 DIE: 2-0 x 0-6 1-10 special cut BASE: 2-10 x 1-0 x 0-6, 1.5" pmg, brp Weight: 647 lbs.



STACKED HEART IN JET BLACK



MT07 IN JET BLACK



FLAG IN JET BLACK



BR02 IN JET BLACK


Models shown at left	WEIGHT
STK. HRT DIE: 2-6 x 0-6 x 3-8 special cut BASE: 3-6 x 1-0 x 0-6 pft, 1.5" pmg, brp	1263 lbs.
STK. HRT DIE: 2-6 x 0-8 x 3-8 special cut BASE: 3-6 x 1-2 x 0-8 pft, 2" pmg, brp	1761 lbs.
FLAG DIE: 2-4 x 0-6 x 3-0 special cut BASE: 3-0 x 1-0 x 0-6 pft, 1.5" pmg, brp	947 lbs.
FLAG DIE: 2-6 x 0-8 x 3-6 special cut BASE: 3-6 x 1-2 x 0-8 pft, 2" pmg, brp	1761 lbs.
0V04 DIE: 2-0 x 0-6 x 2-4 special cut BASE: 2-10 x 1-0 x 0-6 pft, 1.5" pmg, brp	747 lbs.
0V04 DIE: 2-6 x 0-6 x 3-0 special cut BASE: 3-6 x 1-0 x 0-6 pft, 1.5" pmg, brp	1002 lbs.
MT07 DIE: 30- x 0-6 x 3-0 special cut BASE: 3-6 x 1-0 x 0-6 pft, 1.5" pmg, brp	1002 lbs.
MT07 DIE: 3-6 x 0-6 x 3-6 special cut BASE: 4-6 x 1-0 x 0-6 pft, 1.5" pmg, brp	1519 lbs.
BR02 DIE: 1-6 x 0-6 x 2-0 P5 BASE: 2-10 x 1-0 x 0-6 pft, 1.5" pmg, brp	581 lbs.
MT01 DIE: 3-0 x 0-6 x 3-6 P2, brp BASE: 4-0 x 1-0 x 0-6 pft, 1.5" pmg, brp	1573 lbs.


MT01 IN JET BLACK

MCKIMMY

Everything

IN THIS WORLD CHANGES ... EXCEPT YOUR LEGACY






The personalization of a monument is not only how it is sandblasted or etched, it is also in the fundamental form and color of the stone itself. You will find this beauty in each and every one of our Legacy Memorial models.


Differentiate yourself with a Legacy Memorial.





HS08 IN CAT'S EYE





Models shown above

DIE: 2-0 x 0-6 x 3-0 special cut
BASE: 2-10 x 1-0 x 0-6 pft, 1.5" pmg brp

DIE: 2-2 x 0-6 x 3-6 special cut
BASE: 3-0 x 1-0 x 0-6 pft, 1.5" pmg brp

DIE: 2-2 x 0-8 x 3-6 special cut
BASE: 3-0 x 1-2 x 0-8 pft, 2" pmg brp

1473 lbs.

FOREVER LOVED & REMEMBERED WHITE

DAVID J. MARY B.
MAR. 9. 1949
MAY 19. 2012

MAY 19. 2012

The Benefit of Vertical

RT06 IN Jet black

Vertical monuments stand out more in a cemetery. Their size allows you to place a double monument on a single setting!



HS04 IN Carnation Pink

CT01 IN SUPER GRAY



CT02 IN JET BLACK

LET'S KEEP THEM ALIVE FOREVER.

NOTES

-		,
-		

Keeping Memories Alive



"Life is what you *celebrate*.

All of it.

Even its end."

-Joanne Harris



Roger B. Feb. 13, 1937 Dec. 8, 2010



Mar. 1, 1956

Wendy O. Nov. 22, 1938 Jan. 2, 2014



